### **Dewan Public School International Meerut**

Session 2020-21

Class-2 Week-1 Subjet: English, Hindi, Maths, EV.S

Instructions for parents and students

1.Welcome to our Virtual classes but we are just a click/call away .

Parents are requested to refer links shared, Download Diksha App <u>http://dikshagov.in/</u> and use NCERT books for reference (<u>www.ncert.nic.in</u>)

Please download NCERT BOOKS using this link

https://play.google.com/store/apps/details?id=com.it.ncertallclass

2.In absence of printing facility worksheets can be copied and done in notebooks /A-4 sheets.

3. For English- Kindly download Jolly phonics app for grammar

Use following link:-

https://play.google.com/store/apps/details?id=com.gilbertjolly.teachphonics.teac hers

4. We will be sending work every week to students.

5. Teachers will be available for any queries and explanation of chapters/topics/activity as per the roster shared.

6. We will also be sharing same work on website and broadcast groups also.


### Maths

Day 1 Say aloud Counting 1to 100 Do worksheet on Fill in the missing Numbers

Day 2 Say aloud and write Complete the counting (101-200) Say aloud and write Complete the counting (201-300)

Day 3 Complete the counting:

- a. 103, \_\_\_\_, \_\_\_\_, 106
- b. 135, \_\_\_\_, 137, \_\_\_\_\_



Day 4 C.W. Number names in written (101 to 120)

H T O 1 0 1 One hundred one 1 0 2 One hundred two Number names in written (101to 120)

Day 5 C.W. Number names in written (121 to 140)

H.W. Number names in written (141 to 150)

Day 6 C.W. Number names in written (151 to 180)

H.W. Number names in written (181 to 200)

EVS

Day-1 Please see this video on Our body- https://youtu.be/6veOO9kfFW8

Day-2 Keywords-

- 1. Bones- the hard frame inside the body that gives it shape
- 2. Breathe- to take air into the lungs and send it out again
- 3. Organ- a part of the body that does a certain job
- 4. Sense- any of the powers of sight, smell, hearing, taste and touch

Day-3 Please see this video on Sense organs- <u>https://youtu.be/1RcufacqbO4</u> Day-4- Ques/Ans.

Q1. How many sense organs do we have? Name them.

Ans. We have five sense of organs- eyes, nose, ears, tongue and skin.

Q2. What is the function of the heart?

Ans. Heart pumps blood to all the parts of our body.

Q3. Name the internal organs of our body.

Ans. The internal organs are-brain, bones, heart, lungs and stomach.

Q4. Name the body part which gives shape to our body?

Ans. Bones give shape to our body as they are hard and strong.

DAY5- Q5. Define "Brain".

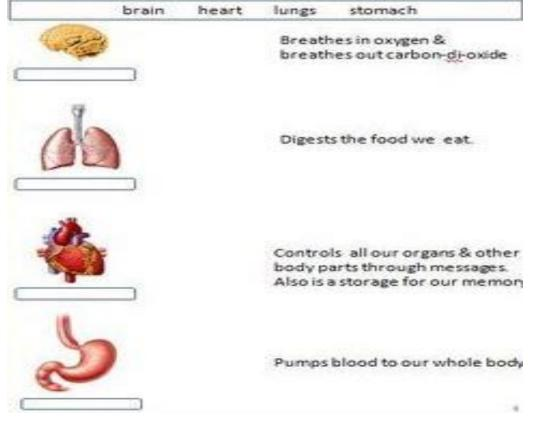
Ans. The brain is control center of our body. It helps us to think, learn, remember and do many activities.

Day-6 Q6. Draw, color and label:

- a. Any two sense organs.
- b. Any one internal organ.

#### Practice Worksheet no-1

Our internal body functions:-Write name of each organ and match with correct option



Practice worksheet no-2

i.	
ii.	
iii.	
iv	

## Hindi

## Day-1&2

भाशा परिभाशा—अपने मन की बात दूसरों तक पहुँचाने और की बात को समझने के साधन को भाशा कहते हैं।

भाशा के प्रकार– भाशा दो प्रकार की होती हैं।

1 मौखिक भाशा – बोलकर

2 लिखित भाशा – लिखकर

Day-3&4

बोलियों के नाम

नाम	बोली

- 1 चिड़िया व्याकुल
- 2 तोता आसमान
- 3 कौआ प्रतीक्षा
- 4 मेढ़क सुंदर व सुखद
- 5 कुत्ता खातिरदारी

6 बिल्ली	चाय का बर्तन
७ घोड़ा	वर्शा
8 बकरी	में ss में

Day-5

संज्ञा

परिभाशा– किसी प्राणी, वस्तु, स्थान आदि के नाम को संज्ञा कहते है। जैसे– राम, गाय, तितली आदि संज्ञा भाब्दों पर गोला लगाइए। 1 तुम अनार लेकर आओ। 2 जंगल में भोर दहाड़ता है। 3 कबूतर दाने चुग रहे है। 4 राम पढ़ने जा रहा है। 5 नेहा और नि"ा गेंद से खेल रहे है। 6 रात को तारे टिमटिमाते है। Day-6

संज्ञा भाब्दों से रिक्त स्थान भरिए।

1 मुझे रात में .....से डर लगता है।

2 सुबह आका"ा में .....चमकता है।

3 मेरा मन पसंद चैनल.....है।

4 ..... पानी के बिना जीवित नही रहती है।

5 आसमान में.....उड़ रही ह।

6 .....में समय देखा जाता है।

#### Computer

Day-1 See computer or Laptop or visit google.com to see image of computer and write its 6 parts which you are able to see.

## Worksheet

- 1) Complete the names of the parts of a computer.
  - a) S P \_\_\_\_ K \_\_\_\_
  - b) M \_\_ U \_\_ E
  - c) M \_\_ N \_\_ T \_\_ R
  - d) K \_\_\_\_ B \_\_\_ R \_\_\_
  - e) P \_\_ I \_\_ T \_\_\_ R
  - f) P \_ N D \_ I V \_\_

## 2) Who am I?

Name any two devices that are used to

a) store data.

Ans) Pen drive and CD.


b) How many keys are present on a keyboard? Ans) 104 keys.

c) I have two buttons and a scroll wheel. Ans) Mouse.

d) I help the computer to think and do all the work. Ans) Human Being.

**English Literature** 

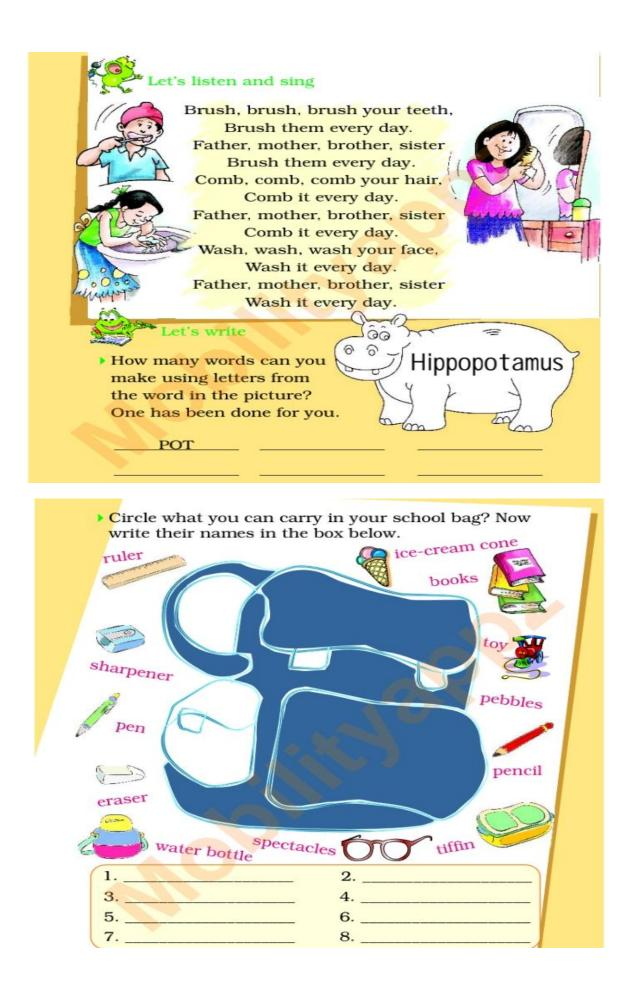
Day-1



## Day-2 (Oral Discussion only)



Who was the first friend you made?



#### Day-4 Phonics Revision of all 42 sounds.

**Day-5** Intro to **ai** words, Long a sound (Use Jolly phonics app) You will find this under group-4 first box

Read these words aloud and then write in your notebooks or on A-4 shet

.....ain words- rain, pain, paint, saint, train, strain .....ail-words- tail, fail, snail, nail, hail ....aid words- paid, laid, maid

Some more words.....



Aai	rain snail	tail paid
ai Sound the words then write the		
Colour the pictures with the ai		
	¥Q.	

# The Paint

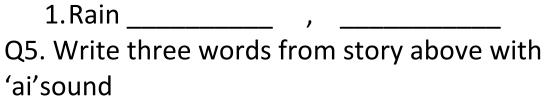
Paige loves to paint pictures. She got a new set of paints in the mail. She painted a brain with the blue paint. She painted rain with yellow paints, she painted a big sail. The paint dripped". oh, no!" sail paige." I got a big stain on my shirt".


Q1.Who loves to paint?

Q2. What did she paint with the color pink?


Q3. What did she paint with the yellow paint?

Q4. Write two rhyming word .





Q-6 Make simple sentences with the 'ai'words you have found from story .



Guided reading for week-1

**Recitation only** 



